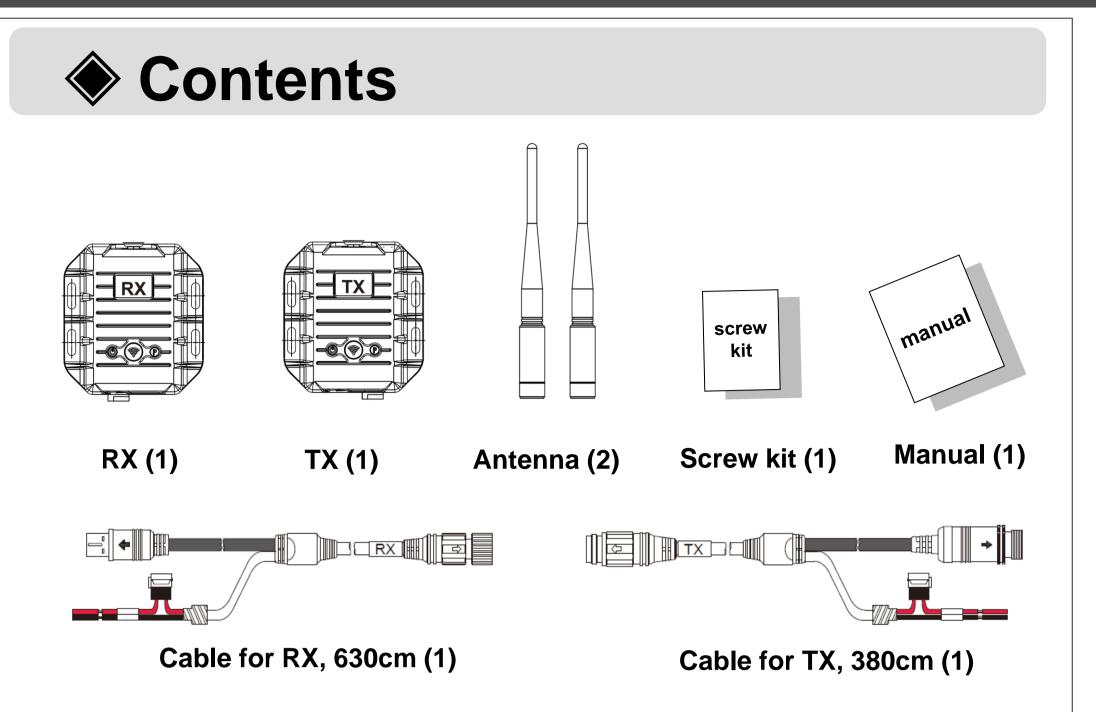
# DXS200 Digital Wireless System (Transmitter & Receiver)

### **Instruction Manual**

DXS200 Digital Wireless System

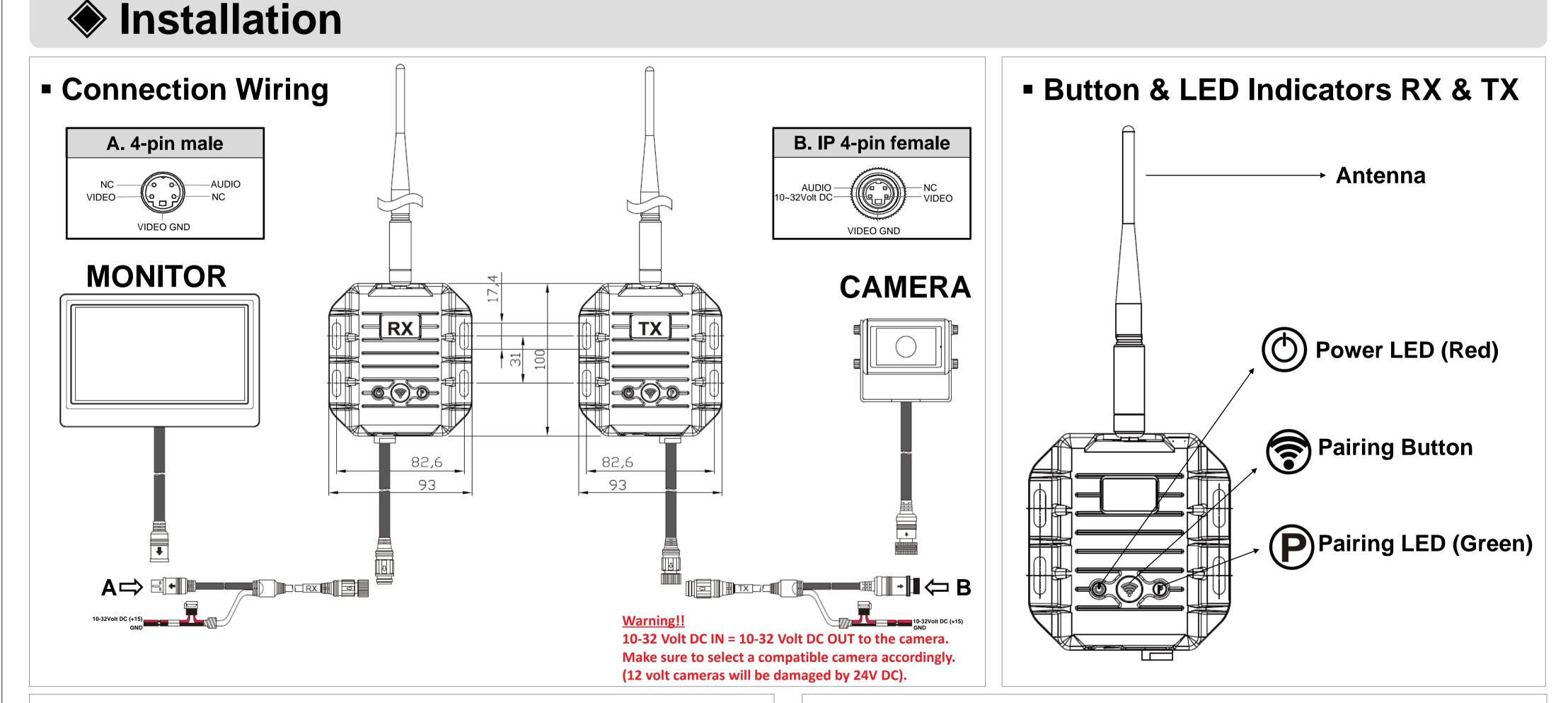
## Features

- Wireless Digital Transmission of Video and Audio
- Wireless Range Max. 120 meter (at the open space)
- Secured wireless link



## Technical Specifications

- Free Input Voltage (DC 10V ~ 32V)
- Re-pairing function to enable interchanging trailers and trucks each other
- Adaptive Frequency Hopping (smart modulation)
- Display signal strength indicator (at the monitor)
- Status LEDs (power & pairing)
- IP69K waterproof (transmitter & receiver)
- Anodized aluminum housing (corrosion-proof)



#### How to do "Pairing"

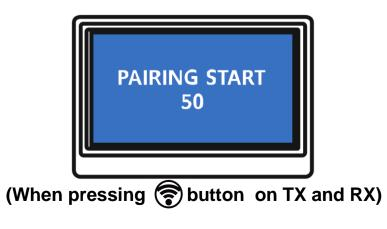
- 1. Connect the receiver to the monitor and connect the transmitter to the camera.
- 2. Press both 🛜 buttons on TX unit and RX unit for over 3 seconds at the same time.
- 3. **P** Green color LED indicator will start blinking.
  - When the pairing is finished, **P** Green color LED indicator turns on permanently.
- 4. When the power ON, 💮 Red color LED indicator turns on.

### • OSD function



(When connecting receiver to the monitor)







(When Pairing is successfully done)

\* Design And Specifications Are Subject To Change Without Notice.